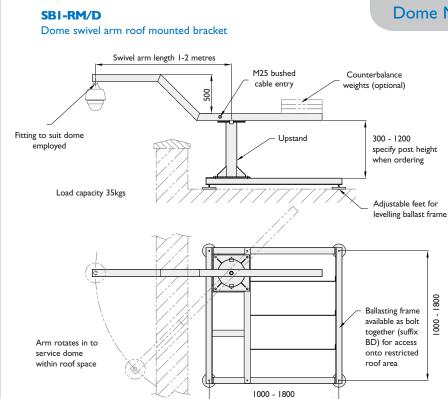
## Roof Mounted Brackets ←



## Dome Mount Swivel Arm Brackets

Arm Length	Pt No.
Im	● SBI-I000RM/D
1.2m	SB1-1200RM/D
1.5m	● SBI-I500RM/D
2m	SBI-2000RM/D

## Upstand Heights Available

- 300 mm (supplied as standard)
- 600mm
- 1100mm

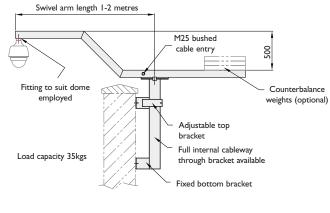
Other sizes made to order

- o Typical ballast amount 200 250kgs depending on arm length post height and
- o Fittings provided for all dome types please specify when ordering
- o Also available with bolt together frame (suffix /BD) for access onto restricted roof areas. (/BD standard on 1500 + 1800 frames, refer to website for full part no. list)

Stock items



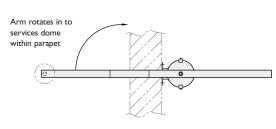
Dome swivel arm parapet mounting bracket

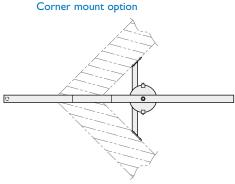


Arm Length	Pt No.
Flat Para	pet Mount
Im	● SBI-1000PM/D
I.2m	SB1-1200PM/D
1.5m	● SBI-I500PM/D
2m	SB1-2000PM/D

## Im SBI-1000PMC/D SBI-I200PMC/D I.2m I.5m SBI-I500PMC/D SBI-2000PMC/D

o Fittings provided for all dome types please specify when ordering





SBI-PMC/D